

Cherokee County 2022 Comprehensive Transportation Plan

CTP Survey Report

February 2022

Key Insights



Live/Work

- 98% live or work in Cherokee County
- 6 respondents neither live nor work in Cherokee
- 1.3% respondents only work in Cherokee
- 1.1% travel through Cherokee

83% live within four zip codes

- 1. 30114 (705 respondents)
- 2. 30115 (617 respondents)
- 3. 30188 (501 respondents)
- 4. 30189 (203 respondents)

113 work zip codes were provided

- 1. 30114 (333 respondents)
- 2. 30115 (317 respondents)
- 3. 30188 (253 respondents)
- 4. 30189 (107 respondents)



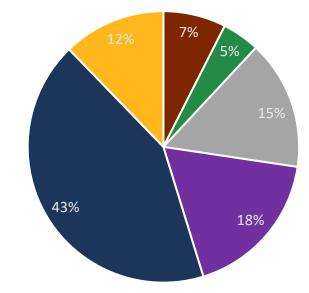
Commuting Behaviors

50% work outside the home

97% drive alone to/from work

- 37 respondents carpool
- 8 respondents ride transit
 - One indicated their preferred transit system: Xpress
- 18 respondents bike/walk

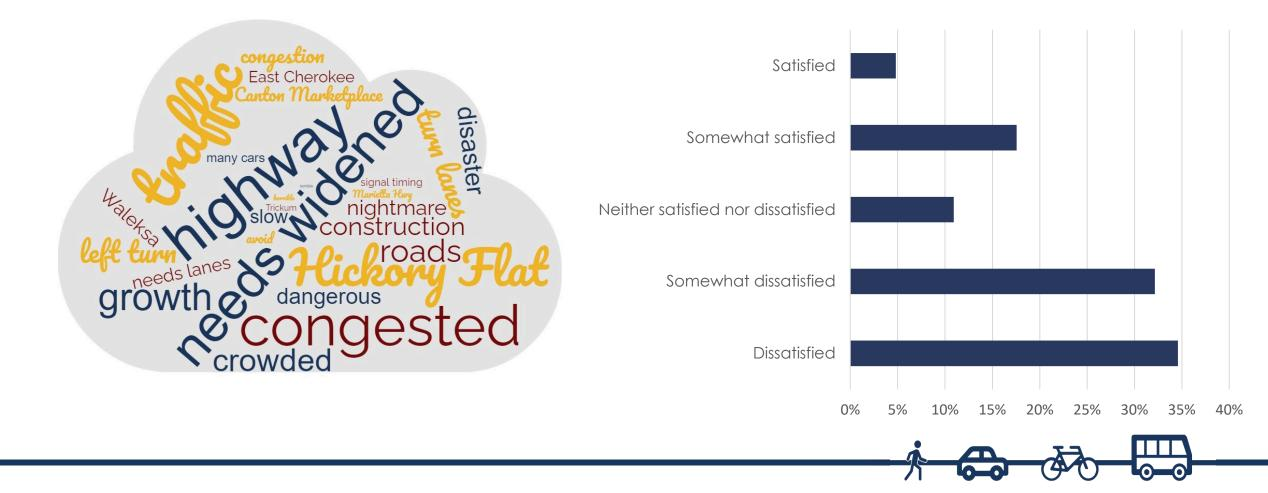
Miles Traveled Per Week



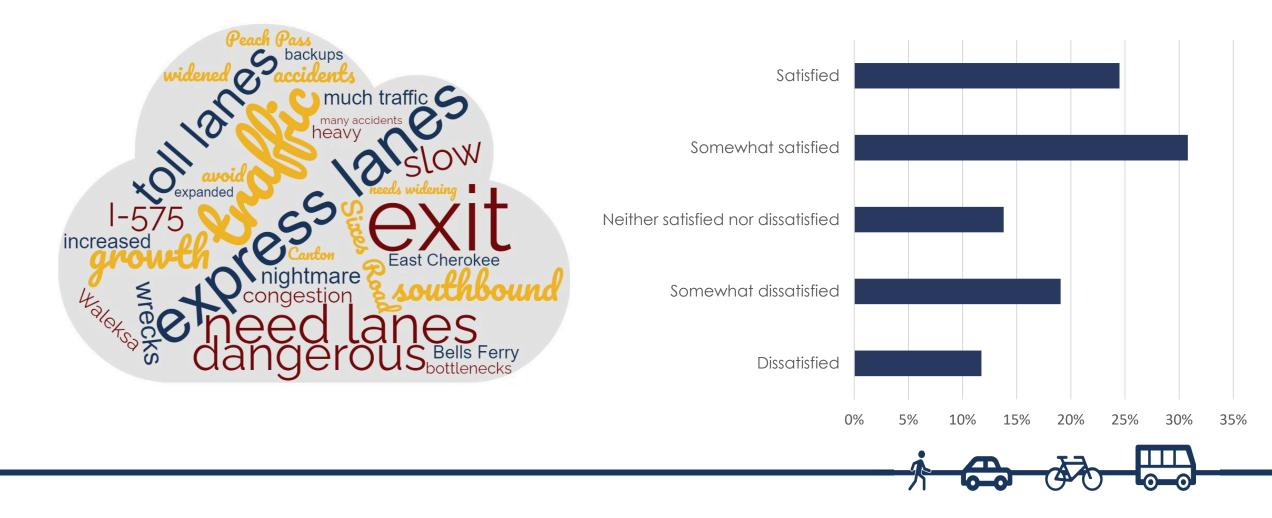
Above 95 70 to 95 50 to 65 30 to 45 10 to 25 0 to 5



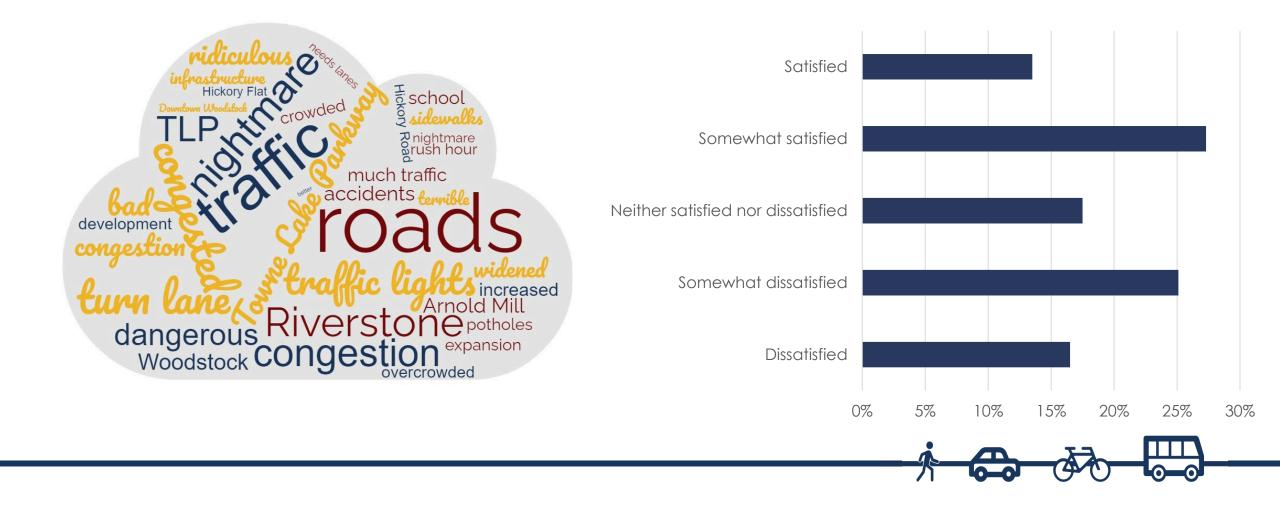
Citizen Satisfaction – State Routes



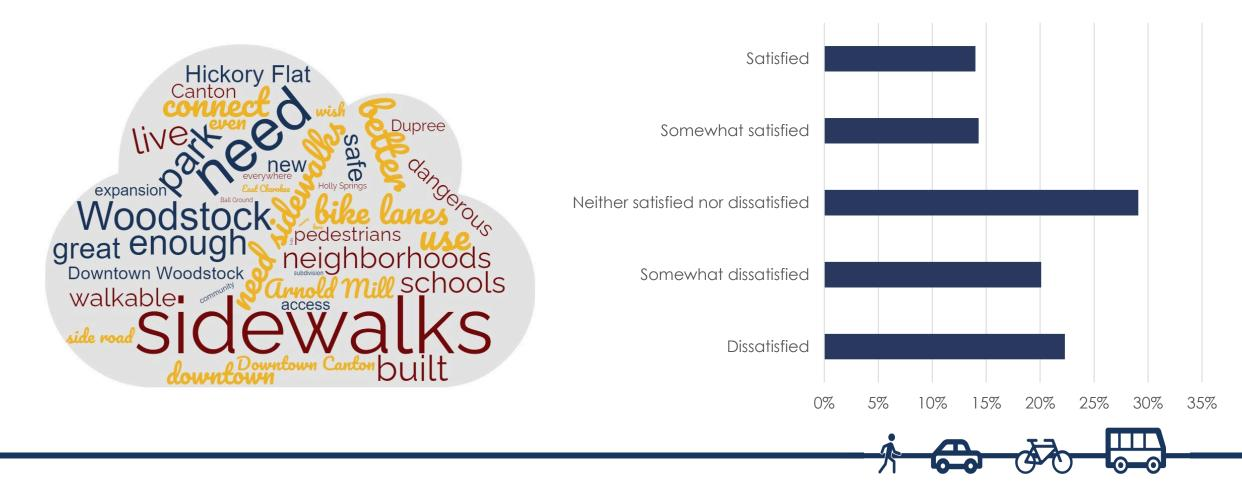
Citizen Satisfaction – Interstates



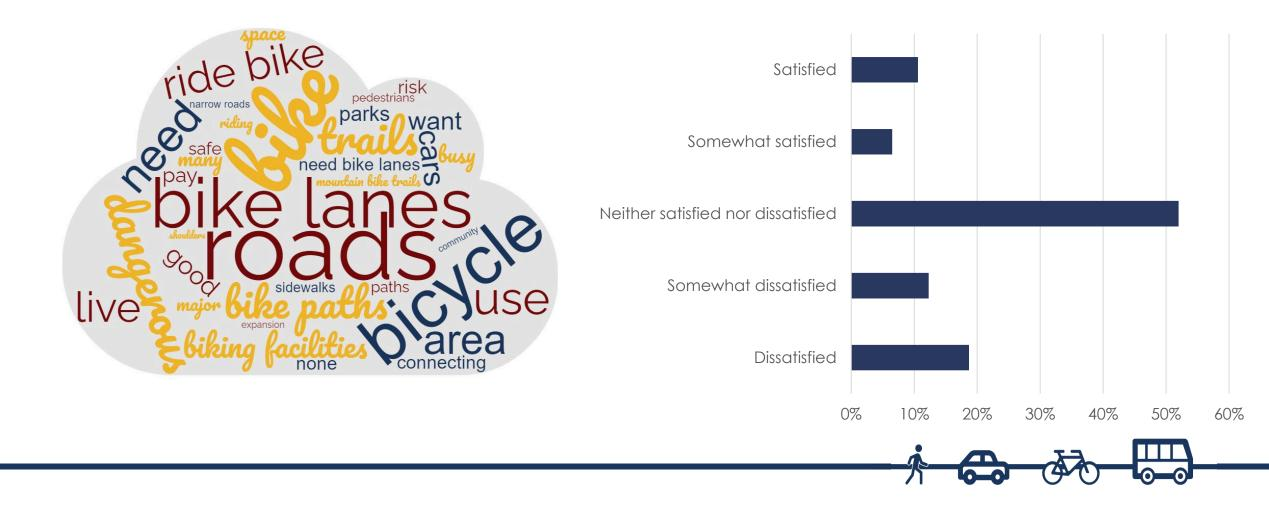
Citizen Satisfaction – Local Roads



Citizen Satisfaction – Sidewalk Availability

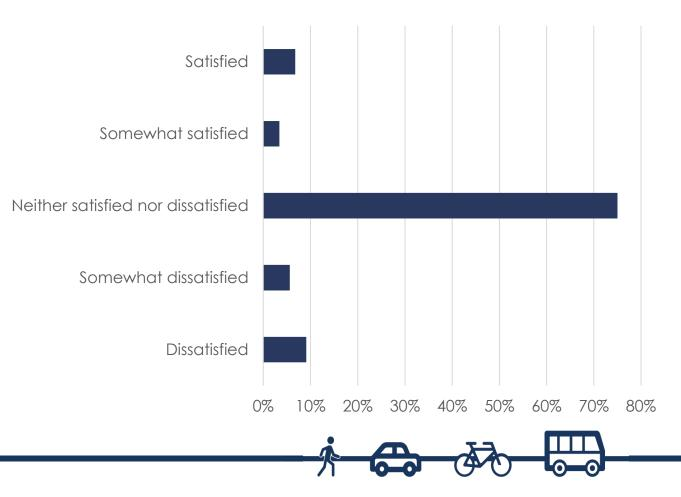


Citizen Satisfaction – Bicycle Facilities



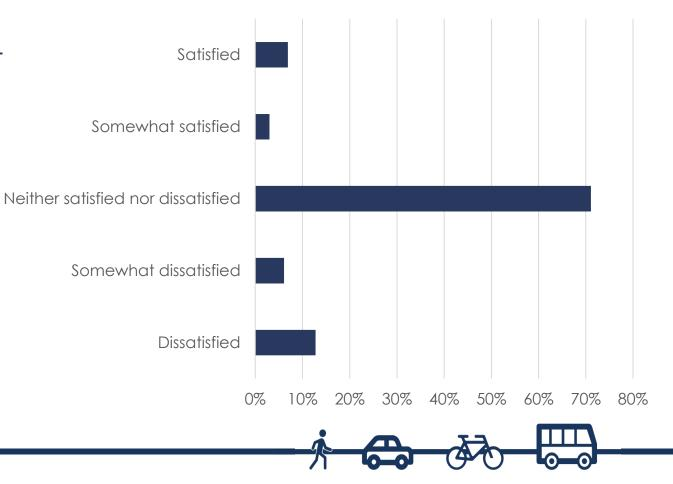
Citizen Satisfaction – CATS

- Majority of respondents do not use the service
- Want local transportation to/from stores, shops, and airport
- Like that the county offers it



Citizen Satisfaction – Regional Commuter Transit

- Majority of respondents do not use the service or didn't know it exists
- Those against it don't want additional population growth



Future Transportation Priorities

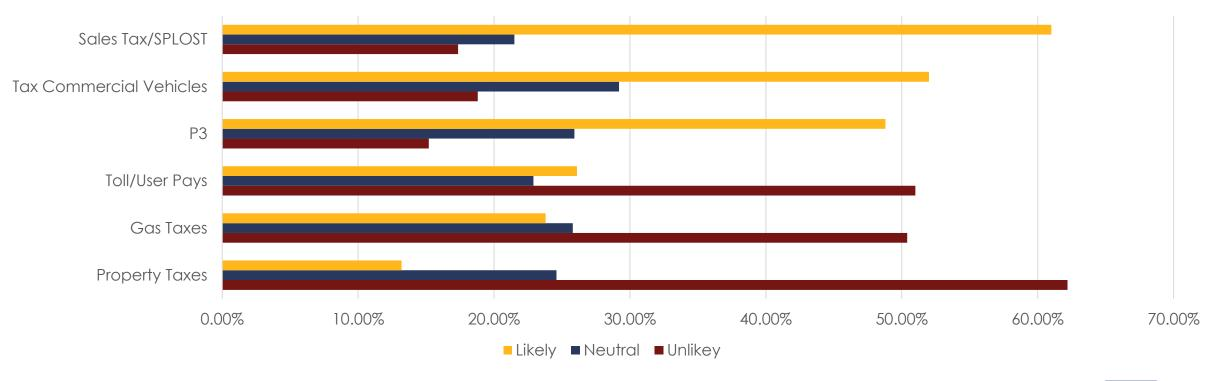
Top 5 Investment Priorities

CTP Goal Priorities



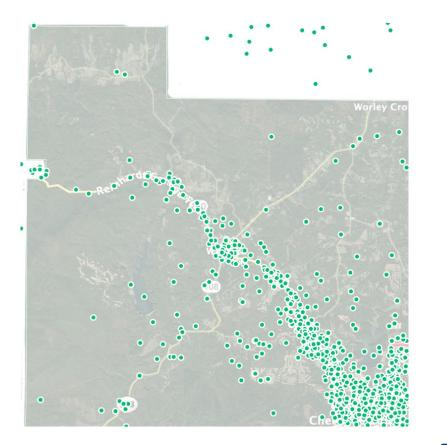
Future Transportation

Support of Funding Methods



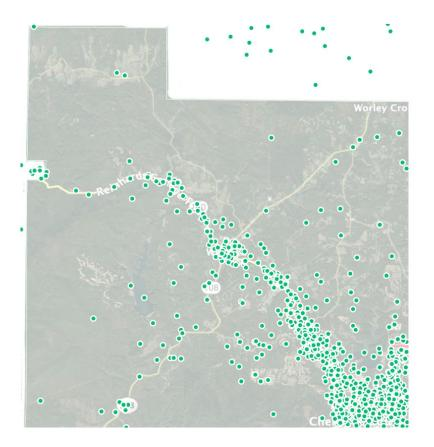
Northwest Cherokee County

- Key Takeaways
 - 748 comments received
 - Most comments are in the lower portion of GA-140
 - Majority of comments related to congestion



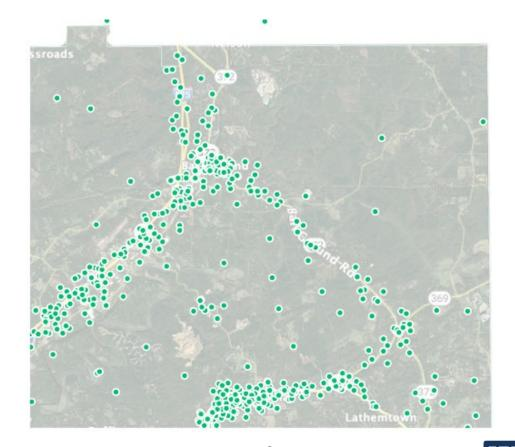
Northwest Cherokee County

- Capacity/Congestion
 - GA-140
 - I-575 on/off ramps
- Safety
 - Reinhardt pedestrian
 - I-20/SR 369
 - GA-140



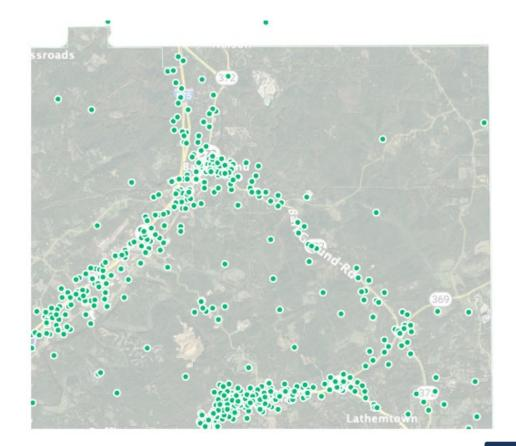
Northeast Cherokee County

- Key Takeaways
 - 507 comments received
 - Most comments are along I-575
 - Heavy concentration in southern portion quadrant
 - Majority of comments related to roadway capacity and growth in Ball Ground



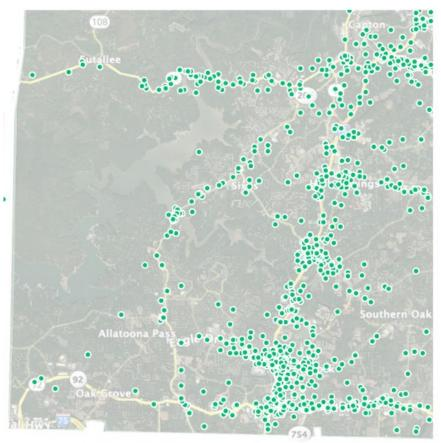
Northeast Cherokee County

- Capacity/Congestion
 - Ball Ground
 - I-575
 - Commercial/freight traffic
 - Better turn lanes
- Safety
 - Ball Ground Hwy/Fate Connector
 - I-20/SR 369
 - Too much freight
 - Traffic signals



Southwest Cherokee County

- Key Takeaways
 - Heavy concentration along Hwy 92 and in Woodstock
 - 786 comments received
 - Majority of comments related to traffic, capacity and signals





Southwest Cherokee County

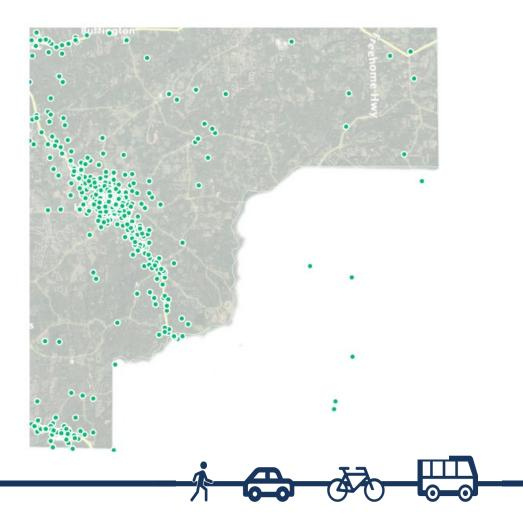
- Capacity/Congestion
 - I-575
 - Highway 92
 - Towne Lake Parkway
 - Bells Ferry
- Safety
 - Intersections
 - Roundabouts
 - Pedestrian





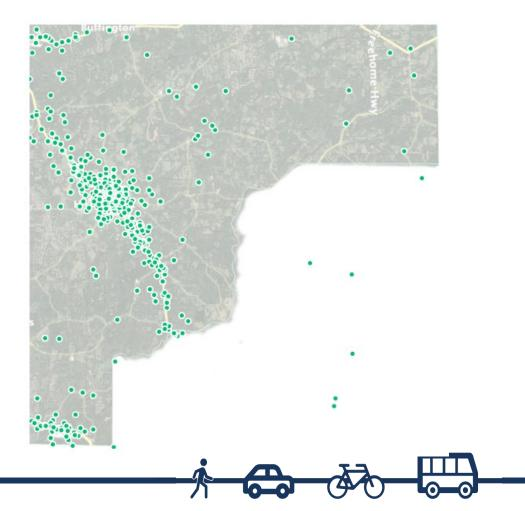
Southeast Cherokee County

- Key Takeaways
 - Majority of comments along GA-140
 - 616 comments received
 - Heavy emphasis on traffic, Hickory Flat and widening in comments



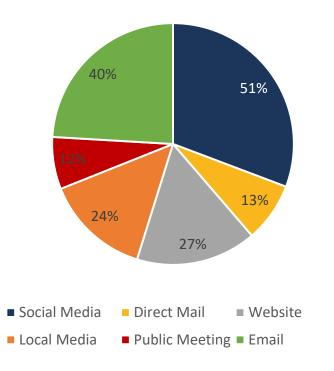
Southeast Cherokee County

- Capacity/Congestion
 - Hickory Flat
 - GA-140
 - East Cherokee Road
- Safety
 - New traffic lights
 - Dangerous intersections
 - Traffic patterns around schools



Communications

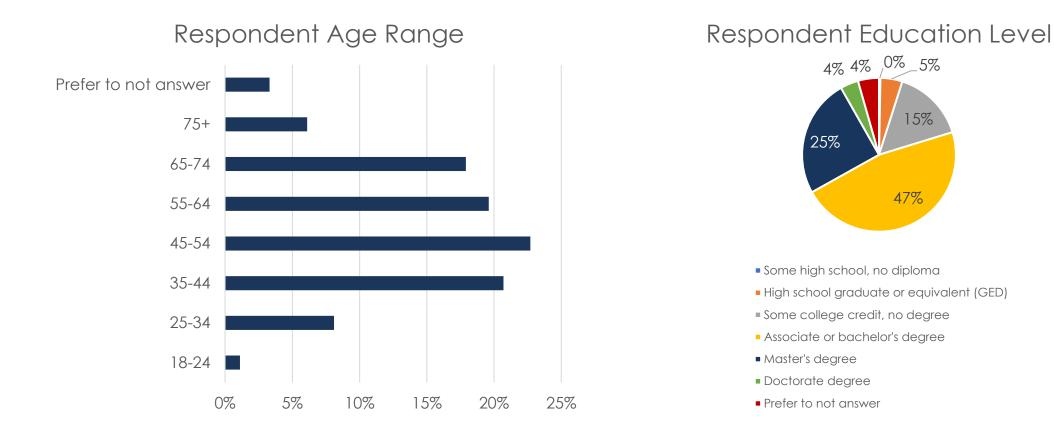
How to Share Information



- Majority of respondents prefer information via social media or email
- Total percentage is over 100% as respondents were able to select more than one option



Demographic Data



15%

Demographic Data

